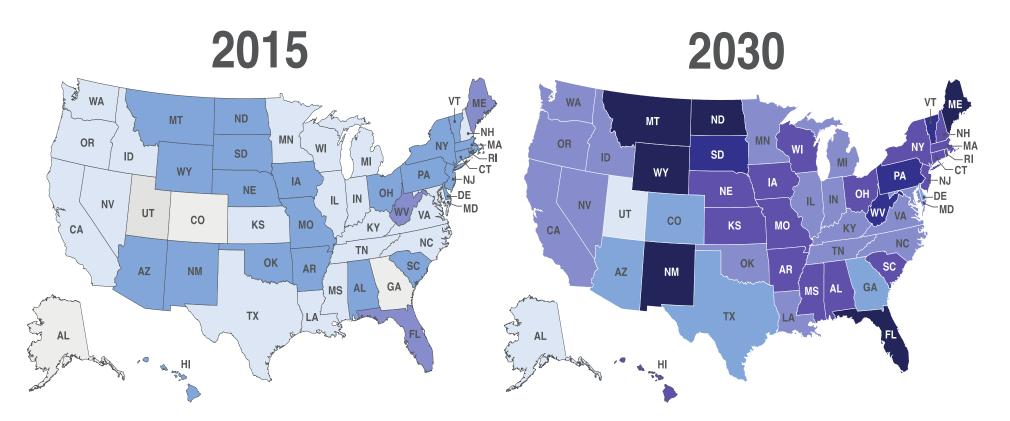
# **Livable Communities**

**Great Places for People of All Ages** 



### **America is aging**

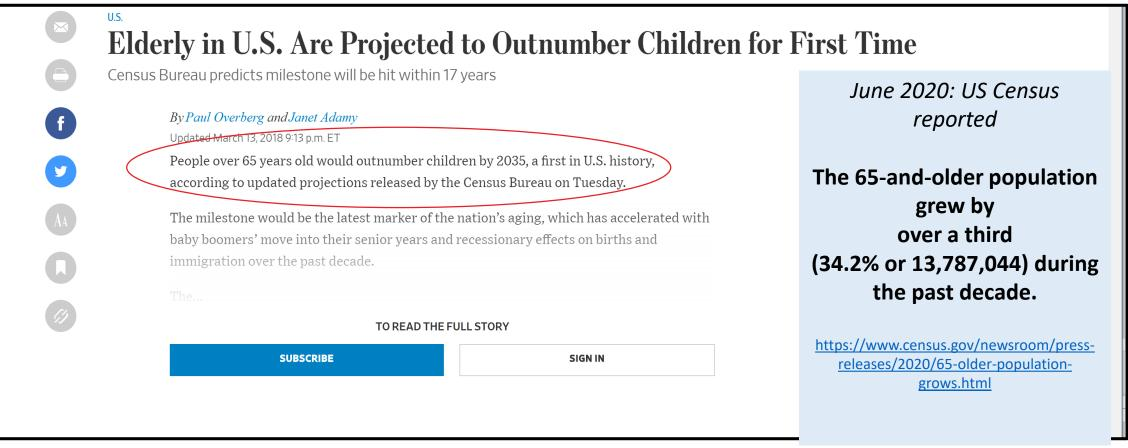


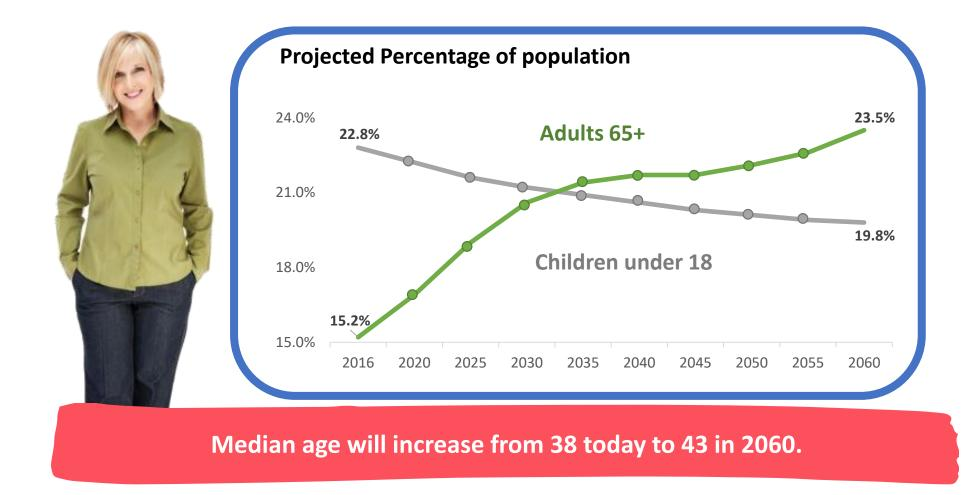
#### **PERCENT OF POPULATION AGE 65+**

0-10	10-12.5	12.5-15	15-17.5	17.5-20	20-22.5	22.5-25	25-27
------	---------	---------	---------	---------	---------	---------	-------

## THE WALL STREET JOURNAL

March 13, 2018





Source: US Census Bureau (March, 2018). Older People Projected to Outnumber Children for First time in US History. Retrieved from: https://bit.ly/2p8zoQY

### A 10-year American child today has a



#### chance of living to 100+.

#### Millennials and baby boomers want walkable, mixed-use neighborhoods.



Source: 2018 AARP Home and Community Preferences Survey: A National Survey of Adults Age 18+

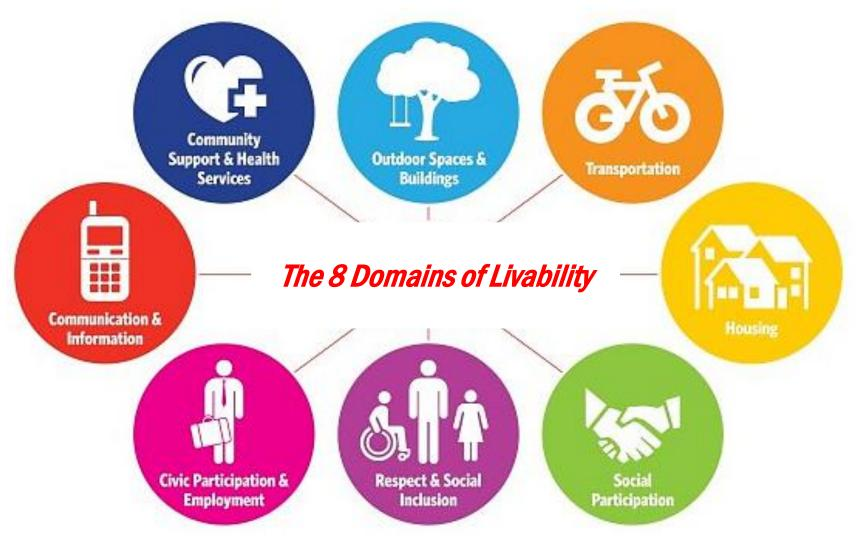
80%

of adults ages 45+ agree or strongly agree with the statement: "What I'd really like to do is stay in my current community for as long as possible." Survey after survey finds that today's older adults want to stay in their community

For the past 50 years, communities have developed around cars and other motor vehicles as our principal form of transportation

Source: AARP Home and Community Preferences of the 45+ Population, 201

#### What makes a community a great place to live?



### Are communities ready?

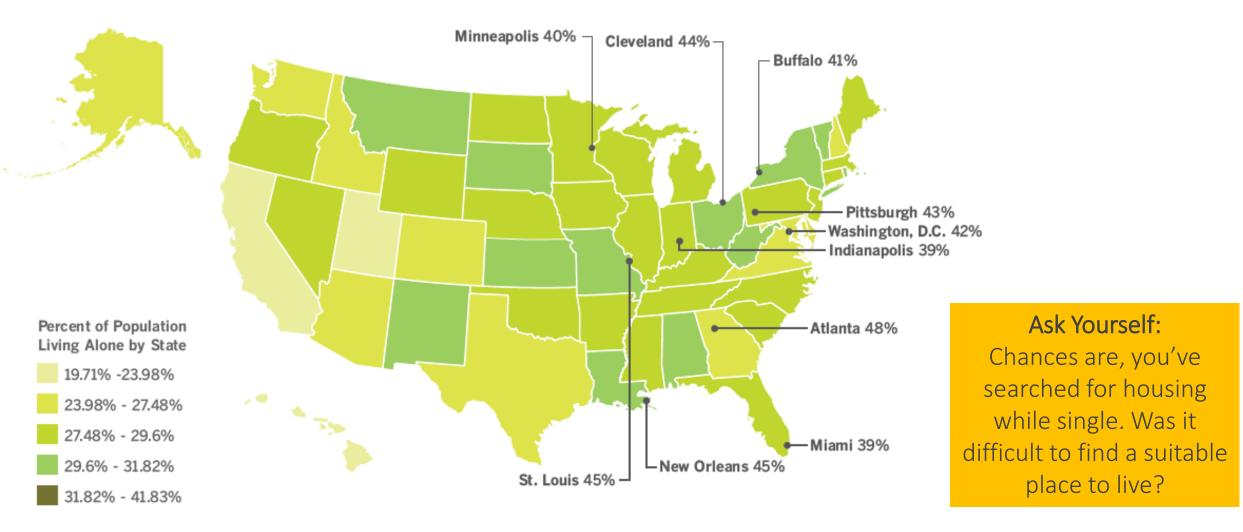




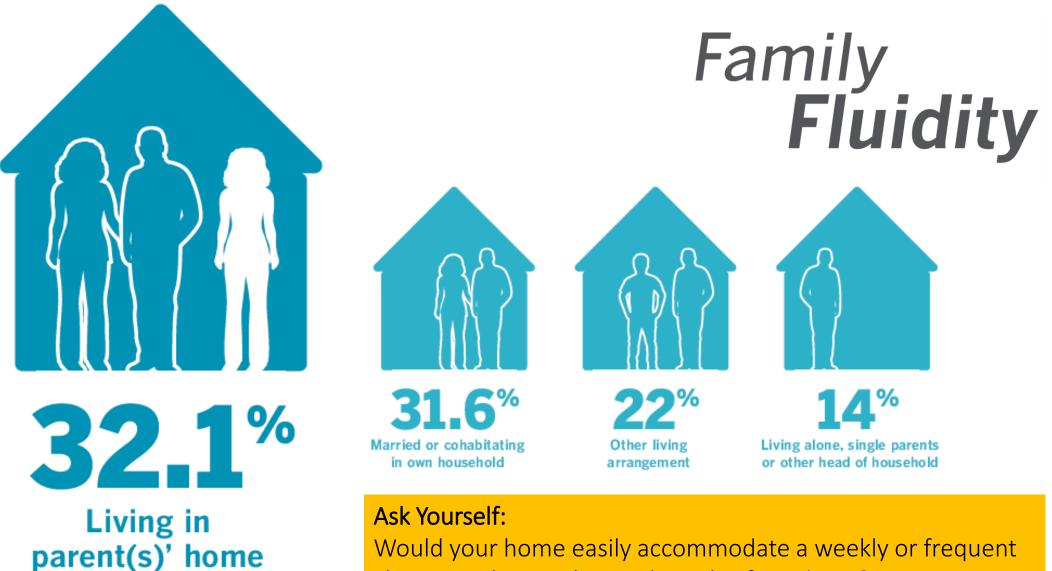
American homes have traditionally been designed and built for able-bodied 35 year olds. For the past 50 years, communities have developed around motor vehicles as the principal form of transportation.

# Housing

### **Single Person Households**



### Living Arrangements for 18 to 34-Year-Olds



change in the number and needs of residents?

### What Americans want in housing as they age

- <75%: More than 3/4 of people age 50+ want to remain in their home or community.</p>
- >50%: Fewer than half believe they will stay in their homes
- <60%: Over 60 percent of all adults own their own homes
- **33%:** One-third report **major modifications are needed** to accommodate aging.



- 50%: Half of adults already share or would be willing to share a home as they age,
- **7%:** Only about 7% of survey respondents have an ADU.
- 33%: One-third would be interested in building one

In 2018, AARP conducted a national survey on Home and Community Preferences www.aarp.org/Research




## **Opportunity -- Missing Middle Housing**



Duplex - Stacked & Side-Side Bungalow Court Accessory Dwelling Units Fourplex Townhouses Multiplex Courtyard Apartments

# **Missing Middle Characteristics**

- ✓ Walkability
- ✓ Compatibility with Single Family Homes
- ✓ Provide Small, Well-Designed Units
- ✓ Provide Fewer Off-Street Parking Spaces
- ✓ Create a Strong Sense of Community



## **Opportunity – Designing for Sharing**



Group LivingCohousingCo-LivingHomesharingHousing for Grandparenting

# **Opportunity - Universal Design Creating a Home for All Ages**

- Entrance
- Doorways & Hallways
- Kitchen: varied heights & appliances
- Flooring
- Outlets & Switches
- Bath Safety
- Lighting
- Hardware

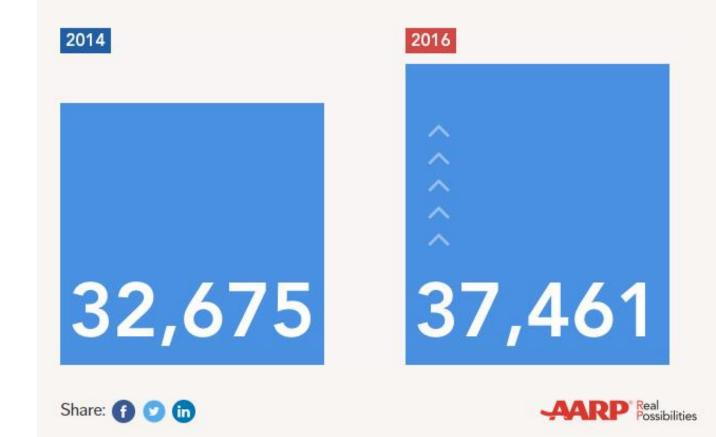


# **Transportation**

## **Getting Around - Mobility**

The Number of Traffic Fatalities Are On The Rise

The number of people killed in traffic accidents rose from 32,675 in 2014 to 37,461 in 2016.



## Provide Safe Ways to Get Around



# Mobility for All



### **Creating Livable Communities through Complete Streets**

✓ Intersections & Street Crossings
✓ Reducing Speed
✓ Bike Strategies
✓ Public Transit









## Walk Audit **Public Spaces & Parks Guide**

AARP

Walk Audit

**Tool Kit** 


LEADER GUIDE How to host a walkability



# Placemaking

# Placemaking S....













#### Placemaking strengthens the connection between

people and the places they share.





## From Low-Cost to High Impact

## Reclaim Local Spaces to Support Public Life



# **Builds Social Capital**





# **Community Engagement**

## Join the Conversation





## **Meaningful Calls to Action**







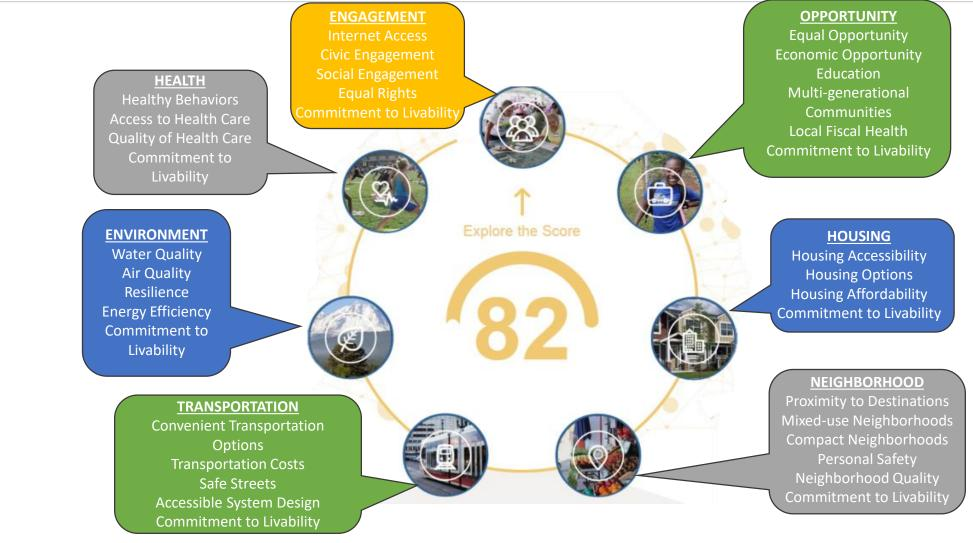






# **AARP Resources**

#### AARP Livability Index










https://livabilityindex.aarp.org/


#### *Roadmap to Livability* series

















#### **Community Challenge Grants**







#### AARP COMMUNITY CHALLENGE

Grants to make communities livable for people of all ages

aarp.org/CommunityChallenge



#### **Placemaking Grants**





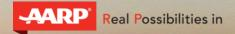
#### **Connect With Us**

Visit us on the web at: aarp.org/livable

Subscribe to our award-winning FREE e-Newsletter at: aarp.org/livable-subscribe

> Email us at: livable@aarp.org





# THANKYOU!

# Age Doesn't Define Us

Kelly Stoddard Poor kstoddardpoor@aarp.org